

248,086 sq. ft. Class A Industrial Development 910 Exchange Circle, Coppell, TX 75019

Site Plan

Building One

176,328 sq. ft. 107,861 sq. ft. BUILDING SIZE AVAILABLE SF

3,332 sq. ft. OFFICE SPACE (2)

CLEAR HEIGHT

23

DOCK DOORS **DRIVE INS**

129

CAR PARKING SPACES

Building Two

139,225 sq. ft. **139,225** sq. ft. AVAILABLE SF

3,332 sq. ft. OFFICE SPACE (2)

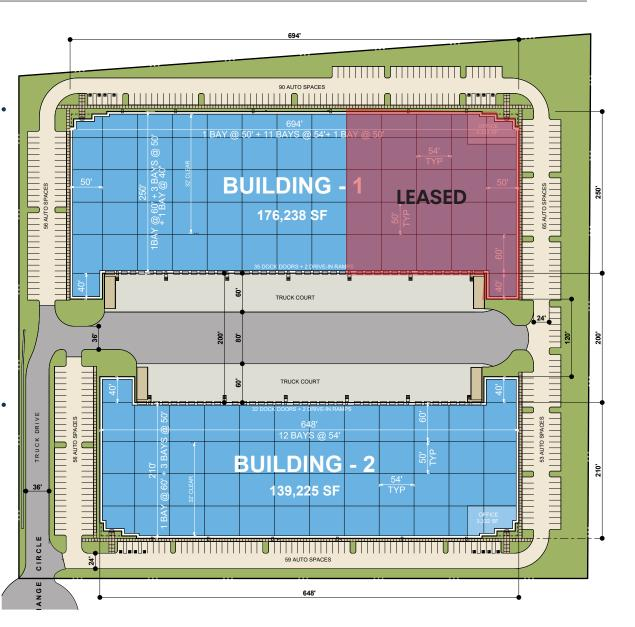
CLEAR HEIGHT

32

DOCK DOORS **DRIVE INS**

168

CAR PARKING SPACES



Site Access



Corporate Neighbors

Area Amenities



1. The Container Store

2. amazon

3. SUBAE

4. BES

5.

6. wayfair

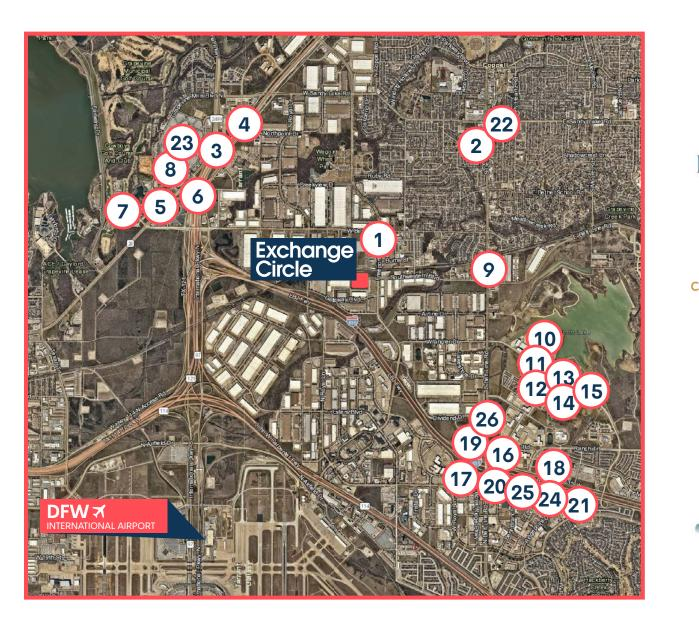
7. MCKESSON

8. **FedEx**®

9. *■USPS.COM*[®]

10.





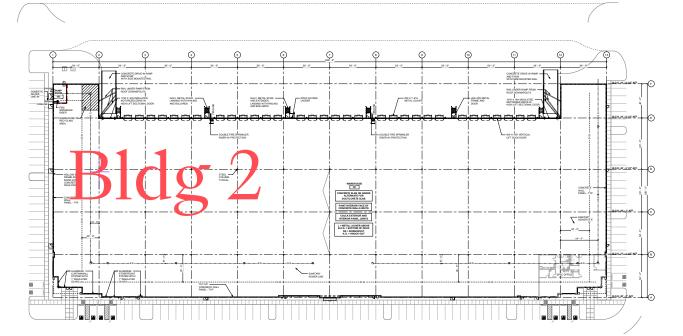


Warehouse Floorplans

107,861 sq. ft.

139,225 sq. ft.





Office Floorplans



3,332 sq. ft.

3,332 sq. ft.

