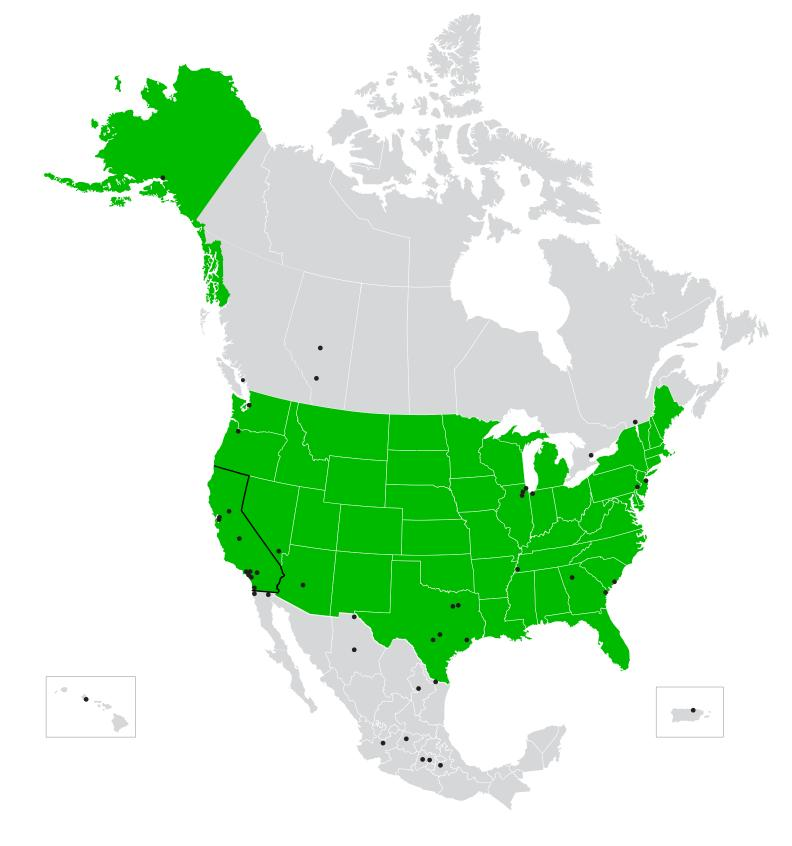
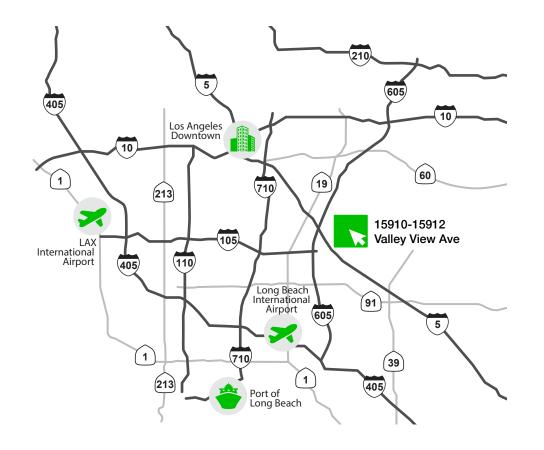


15910-15912 Valley View Ave. La Mirada, CA 90638



KEY **DISTANCE**





0.8 mi 5 Interstate

3.0 mi 19 Interstate



11.3 mi Long Beach International Airport

25.9 mi Los Angeles International Airport



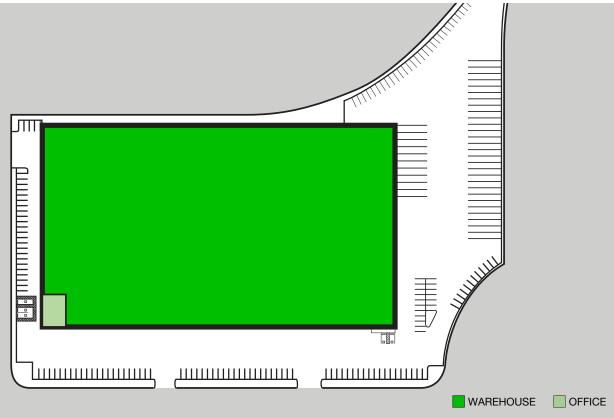
18.8 mi Downtown Los Angeles

.



21.6 mi Port of Long Beach

BUILDING FEATURES



PROPERTY DETAILS

- Property Sub- Type: Warehouse
- Self-Storage: 100 SF 100,000 SF
- On-Site Office with Warehouse
- Full Service Gross

Building Size: 202, 310 SF

Office: 50 - 2,500 SF

Warehouse: 202,310 SF

Warehouse Ceiling Height: 21'

Dock High Doors: 26



AMENITIES

- 24/7 Availability & Building Access
- High-speed WiFi
- Conference Rooms / Event Rooms
- Furnished workspaces

- Kitchen Amenities / Refrigerator
- Business Suites / Corporate Suites available
- Security Gate

SERVICES

- Front Desk Service
- Mail and packaging handling
- Daily Cleaning
- Office Supplies
- Business class printers

- Fresh coffee & tea
- Air Conditioning
- Surveillance and night security guards
- · Flexible on- demand warehouse terms
- Option to Merge Offices

FACILITY PHOTOS



