

137,000 SF for lease Divisible to 39,000 SF AVAILABLE Q2 2019

BUILDING 3 FEATURES

Total Size 137,000 SF

Mezzanine Area 5,000 SF

First Floor Area 132,000 SF Divisible 39,000 SF

Clear Height 32'

Power 4,000 amps, 227/480 3-phase*

Sprinklers ESFR

Loading 31 standard dock high doors

10 additional short yard docks available

4 grade level doors

Concrete Truck Yard 190'

Skylights 3%

Typical Column Spacing 50' x 54'; 60' deep dock bay

Completion Q1 2019
Rent \$.785 NNN

Operating Expenses \$.15 psf estimated in year 1

Additional Details Walking distance to Otay Mesa Border Crossing

Parking 1/1,000

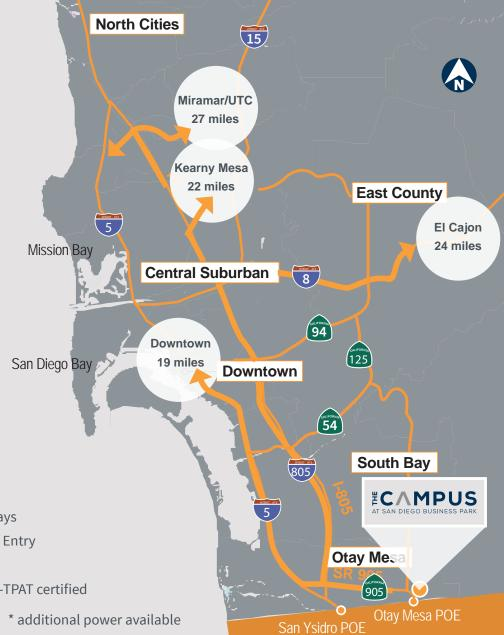
Visibility Highly visible from the SR-905 and SR-11 freeways

Location Excellent location 1/4 mile to Otay Mesa Port of Entry

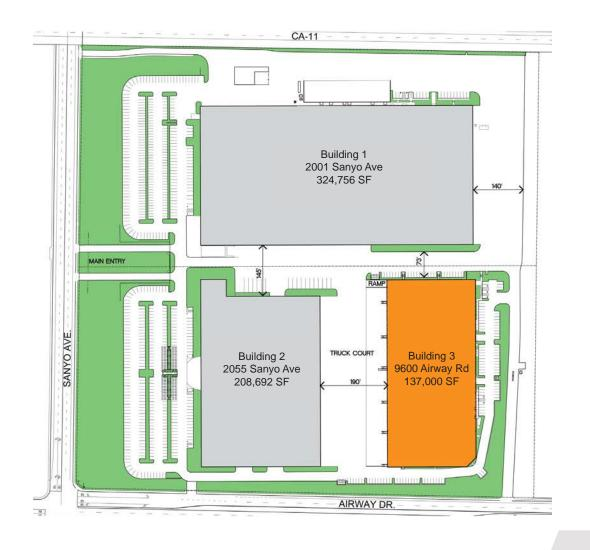
with direct access to SR-905 and SR-11

Security Fully fenced, secured site wth onsite security, C-TPAT certified

Total Project Size 670,448 SF



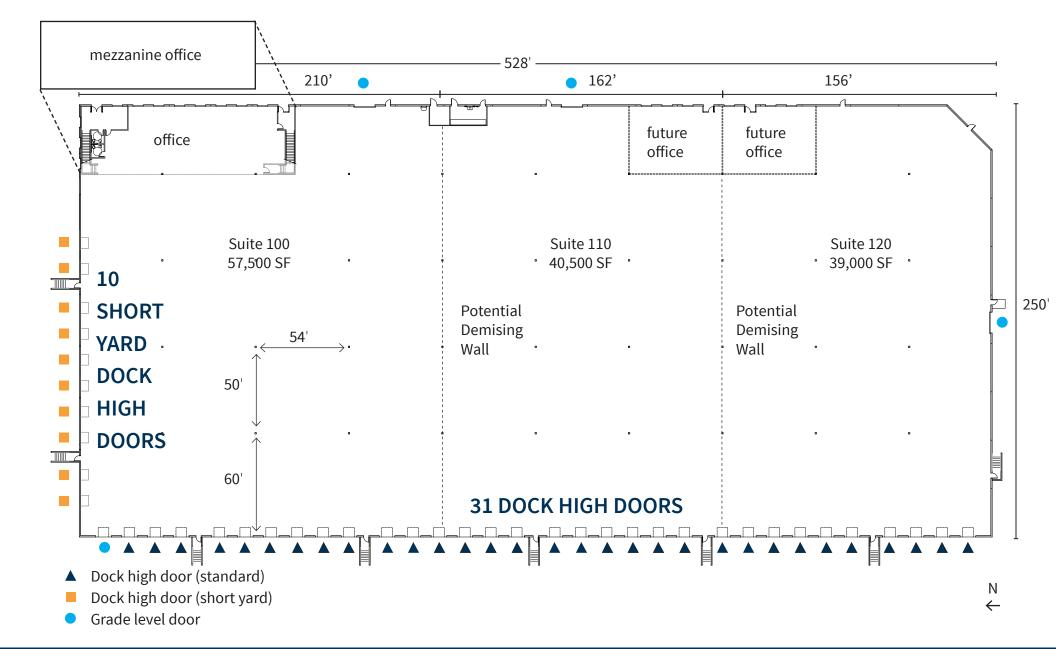
THE CAMPUS SITE PLAN



Building 3

First Floor	132,000 SF
Mezz (expandable) Total	<u>5,000 SF</u> 137,000 SF
Dock Doors	31
Short Yard Docks	<u>10</u>
Total Docks	41
Grade Doors	4
Dock Ratio	1 / 3,100 SF

BUILDING 3 - 2065 SANYO ROAD, SAN DIEGO 137,000 SF for lease Divisible to 39,000 SF AVAILABLE Q2 2019





BUILDING 3 - 2065 SANYO ROAD, SAN DIEGO 137,000 SF for lease Divisible to 39,000 SF AVAILABLE Q2 2019





